ELECTROSTATIC POTENTIAL CALCULATION BY APPLICATION OF WALK-ON-SPHERES METHOD

Liudmila Vladimirova St.Petersburg State University Russia I.vladimirova@spbu.ru Irina Rubtsova St.Petersburg State University Russia i.ribtsova@spbu.ru Nikolai Edamenko St.Petersburg State University Russia n.edamenko@spbu.ru

Article history: Received 17.07.2018, Accepted 26.11.2018

Abstract

The paper is devoted to mixed boundary-value problem solving for Laplace equation with the use of walkon-spheres algorithm. The problem under study is reduced to finding a solution of integral equation with the kernel nonzero only at some sphere in the domain considered. Ulam-Neumann scheme is applied for integral equation solving; the appropriate Markov chain is introduced. The required solution value at a certain point of the domain is approximated by the expected value of special statistics defined on Markov paths. The algorithm presented guarantees the average Markov trajectory length to be finite and allows one to take into account boundary conditions on required solution derivative and to avoid Markov paths ending in the neighborhood of the boundaries where solution values are not given.

The method is applied for calculation of electric potential in the injector of linear accelerator.

The purpose of the work is to verify the applicability and effectiveness of walk-on-spheres method for mixed boundary-value problem solving with complicated boundary form and thus to demonstrate the suitability of Monte Carlo methods for electromagnetic fields simulation in beam forming systems.

The numerical experiments performed confirm the simplicity and convenience of this method application for the problem considered.

Key words

Electrostatic potential, injector, Laplace equation, mixed boundary-value problem, Markov chain, walkon-spheres algorithm.

1 Introduction

The problems of charged beam dynamics modeling imply electromagnetic field calculation in beam propagation domain. For example, for magnetic field determination in quadrupole focusing channel it is necessary to solve boundary-value problem for Laplace equation for static magnetic potential. Space charge field potential satisfies Poisson equation, and general solution finding involves Laplace equation solving for the appropriate boundary conditions.

The questions of electromagnetic fields modeling and simulation in different focusing and accelerating systems, and corresponding beam dynamics investigation and optimization, are widely discussed.

Electromagnetic fields analytical representation is often used in scientific research, in particular, [Ovsyannikov, 2012; Ovsyannikov and Altsybeyev, 2013; Rubtsova, 2014a,b; Rubtsova, 2016a; Rubtsova and Ovsyannikov, 2018; Vinogradova, Starikova and Varayun', 2017; Altsybeyev et al., 2018]. Analytical field description makes possible beam dynamics optimization theory developing on the basis of analytical methods, including trajectory ensemble control methods [Ovsyannikov, 1997; Ovsyannikov et al., 2006; Ovsyannikov, 2012; Ovsyannikov and Altsybeyev, 2013; Ovsyannikov et al., 2014; Ovsyannikov and Altsybeyev, 2014; Rubtsova and Suddenko, 2012; Rubtsova, 2016b; Rubtsova and Ovsyannikov, 2018; Balabanov, Mizintseva, Ovsyannikov, 2018; Nikolskii and Belyaevskikh, 2017; Nikolskii and Belyaevskikh, 2018].

The problems of electromagnetic fields calculation in electrophysical systems may be reduced to solving boundary-value problems for partial derivative equations. A significant number of authors use finitedifference methods for solution calculation [Svistunov and Kozynchenko, 2004; Kozynchenko and Svistunov, 2006; Kozynchenko and Ovsyannikov, 2009; Altsybeyev and Ponomarev, 2015; Ma-yu-shan and Altsybeyev, 2016]. Sometimes it is possible to reduce partial derivative equation to ordinary differential equation and to use corresponding methods [Golovkina, 2017].

V.A. Kozynchenko suggested the approximate analytical expressions for internal beam field [Kozynchenko and Kozynchenko, 2014*a*,*b*].

The approaches mentioned are applied for computer simulation and optimization of the processes in accelerating and focusing systems. The appropriate algorithms, software and results are discussed, in particular, in the articles [Bondarev et al., 2001; Kozynchenko, 2014; Altsybeyev and Ponomarev, 2015].

This paper deals with electric field calculation in the injection system of linear accelerator with due account of accelerating structure geometry. Electrostatic potential is described to be a solution of mixed boundaryvalue problem for Laplace equation.

In some cases (complicated boundary form, large dimension and so on) deterministic methods of such problems solving are cumbersome, and it is proposed to use Monte Carlo methods.

Monte Carlo methods find an increasing application for solving applied problems, and the extensive literature is devoted to this subject, in particular, [Sobol, 1973; Sabelfeld, 1989; Mikhailov and Vojtishek, 2006; Ermakov and Sipin, 2014; Vladimirova, 2014; Vladimirova, Ovsyannikov and Rubtsova, 2015; Vladimirova and Rubtsova, 2016].

In this paper electrostatic potential in injection system is calculated with the use of walk-on-spheres algorithm. Boundary-value problem for Laplace equation is reduced to inhomogeneous integral equation solving. Markov chain is constructed on the basis of this equation; kernel function is considered to be transition probability density. The special random variable is defined on Markov trajectories for unknown function estimation at a certain point of the domain. The essence of the method is to simulate this statistics and to approximate the solution value by the mean value of the estimator.

This algorithm and its analogs are simple for realization and successfully used by a number of authors [Ermakov and Mikhailov, 1976; Ermakov, 1975; Sabelfeld, 1989; Mikhailov and Vojtishek, 2006; Ermakov and Sipin, 2014]. In particular, this method is applied to Dirichlet problems solving for the Helmholtz equation [Ermakov and Mikhailov, 1976; Mikhailov and Vojtishek, 2006]. In the monograph [Ermakov and Sipin, 2014] Monte-Carlo methods are used for calculation of the solutions of the first boundary-value problem for Laplace and Poisson equations. Specifically, random walks on spheres, hemispheres, ellipsoids are used.

Walk-on-spheres algorithm is not very sensitive to the dimension of the problem and region boundary form. The method provides the possibility of solution calculating at certain point of search area using no information about the solution at other points. In the process of solution calculation its derivatives and error estimation computing may be performed with negligible runtime increasing.

As most of Monte Carlo methods, walk-on-spheres method is perfectly suitable for parallel computing: the statistical trials may be distributed between the processes.

The main drawback of the algorithm is its slow convergence ($\sim N^{-1/2}$), where N is the number of trials. To compensate this limitation, walk-on-spheres method may be successfully combined with other methods of computational mathematics [Ermakov, 1975].

The features of our research are as follows. Firstly, we apply walk-on-spheres algorithm in specific area, namely, electromagnetic fields simulation in accelerating and focusing systems. Secondly, we solve mixed boundary-value problem for Laplace equation and therefore propose algorithm modification allowing us to take into account boundary conditions on solution derivative and avoid Markov paths ending in the neighborhood of the boundaries where solution values are not given. Thirdly, we consider the region with complicated border shape to make sure that it is not a serious difficulty for Monte Carlo method unlike deterministic methods.

We set a goal to verify the applicability and effectiveness of walk-on-spheres method for mixed boundaryvalue problem solving with complicated boundary form and thus to confirm the suitability of Monte Carlo methods for electromagnetic fields simulation in beam forming systems.

2 Physical Statement of the Problem

Linear accelerator injector presents cylindrical tube of radius R_u and length L_u . The tube with symmetry axis Oz is equipped with electrode system (Fig. 1).

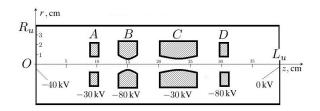


Figure 1. Cross-section of injection electrode system by the plane passing through the axis Oz.

Electric field is created by the electrodes A, B, C, Dwith potentials u_A, u_B, u_C, u_D correspondingly. Potential values at injector ends are u_0 and u_L . The potential between the electrodes is supposed to be distributed linearly. The problem is to determine electric potential in beam propagation region.

3 Mathematical Statement of the Problem

Due to device axial symmetry the problem is reduced to potential determination in the domain G with the boundaries $\Gamma_0, \Gamma_b, \Gamma_e, \Gamma_L$ (Fig. 2).

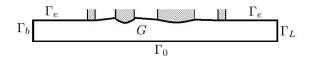


Figure 2. Domain G with the boundaries $\Gamma_0, \Gamma_b, \Gamma_e, \Gamma_L$.

The required potential u(r, z) (where r, z are cylindrical coordinates) is the solution of mixed boundaryvalue problem:

$$\frac{\partial^2 u}{\partial r^2} + \frac{1}{r} \frac{\partial u}{\partial r} + \frac{\partial^2 u}{\partial z^2} = 0, \quad (r, z) \in G, \qquad (1)$$

$$u\Big|_{\Gamma_1} = \varphi, \quad \Gamma_1 = \Gamma_b \cup \Gamma_e \cup \Gamma_L, \tag{2}$$

$$\left. \frac{\partial u}{\partial r} \right|_{\Gamma_0} = 0. \tag{3}$$

The total boundary of the domain *G* is $\Gamma = \Gamma_0 \cup \Gamma_1$. We use the following approach to solving the problem (1)-(3). This problem is reduced to finding a solution of special integral equation with the use of Markov chains. Now let us present the integral equation of appropriate type and discuss the solving method.

4 Inhomogeneous Integral Equation

Consider the integral equation

$$u(x) = \int_{G} k(x, y)u(y) \, dy + f(x),$$
 (4)

where u(x) is an unknown function introduced in prescribed open domain $G \subset E^n$; k(x, y) is a kernel function, $k(x, y) \in L^2(G \times G)$; f(x) is a known function, $f(x) \in L^2(G)$.

Let us introduce the notation for integral operators:

$$Ku = \int_{G} k(x, y)u(y) \, dy,$$
$$K^{i}f = \underbrace{\int_{G} \dots \int_{G}}_{i} k(x, x_{1}) \dots k(x, x_{i})f(x_{i}) \, dx_{1} \dots dx_{i}$$

The solution of the equation (4) may be presented by Neumann series [Ermakov and Mikhailov, 1976]

$$u = \sum_{i=0}^{n} K^{i} f.$$
(5)

If ||K|| < 1, the series (5) converges in norm and the solution of the equation (4) exists.

5 Neumann-Ulam Scheme for Integral Equation Solving by Monte Carlo Method

Let us introduce Markov chain with initial probability distribution density p(x) and transition probability density p(x, y), corresponding the transition from the state x to the state y. The densities mentioned satisfy the conditions:

$$\int_{G} p(x) \, dx = 1,$$

$$\int_{G} p(x, y) \, dy = 1 - g(x) \le 1,$$
(6)

where g(x) is the probability of path ending.

5.1 Markov Paths Modeling Algorithm

The simple algorithm is as follows [Ermakov, 1975]. Let us introduce the trajectories ω_{τ} of random length τ in the domain G:

$$\omega_{\tau} = x_0 \to x_1 \to \ldots \to x_{\tau},$$

following the rules:

- 1. initial state $x_0 \in G$ is determined using initial density p(x) simulation;
- 2. the path may end in the state x_{μ} , $\mu = 0, 1, 2...$, with a probability $g(x_{\mu})$ (in this case $\tau = \mu$), or continue with probability $1 - g(x_{\mu})$;
- 3. if the path continues, the next state $x_{\mu+1}$ is simulated in accordance with transition density $p(x_{\mu}, x_{\mu+1})$.

Note that probability density $p(x_0)p(x_0, x_1) \dots p(x_{\tau-1}, x_{\tau})g(x_{\tau})$ corresponds to Markov chain introduced. The shortened form of this expression is $p_0p_{01} \dots p_{\tau-1\tau}g_{\tau}$.

5.2 Unbiased Estimator of Scalar Product

Let us consider the scalar product

$$(h, u) = \int_G h(x)u(x) \, dx$$

where $h(x) \in L^2(G)$.

The estimator of scalar product (h, u) is given by the statistics:

$$\xi(\omega_{\tau}) = \frac{h_0 k_{01} k_{12} \dots k_{\tau-1 \tau} f_{\tau}}{p_0 p_{01} p_{12} \dots p_{\tau-1 \tau} g_{\tau}}.$$
 (7)

Here $h_0 = h(x_0)$, $k_{\mu-1 \mu} = k(x_{\mu-1}, x_{\mu})$, $f_{\mu} = f(x_{\mu})$. It is proved [Ermakov, 1975] that the following conditions

(A) the convergence of the series

$$\sum_{\mu=0}^{\infty} \int_{G} \dots \int_{G} \left| h(x_0) k(x_0, x_1) \dots k(x_{\mu-1}, x_{\mu}) f(x_{\mu}) \right| dx_0 \dots dx_{\mu}$$

and (B) matching conditions

$$p(x) > 0 \quad \text{if} \quad h(x) > 0, \\ p(x,y) > 0 \quad \text{if} \quad k(x,y) > 0, \\ g(x) > 0 \quad \text{if} \quad f(x) > 0, \end{cases}$$

are necessary and sufficient to fulfill the equality

$$M\xi(\omega_{\tau}) = (h, u). \tag{8}$$

The result (8) implies that random variable (7) is unbiased estimator of the functional (h, u).

On the basis of law of large numbers we obtain approximate equality

$$M\xi(\omega_{\tau}) \approx \frac{1}{N} \sum_{j=1}^{N} \xi(\omega_{\tau_j}),$$

where N is the number of independent trajectories of Markov chain. Consequently, in view of (8)

$$(h,u) \approx \frac{1}{N} \sum_{j=1}^{N} \xi(\omega_{\tau_j}). \tag{9}$$

The result (9) provides the way of required solution calculation.

6 Integral Equation for Dirichlet Problem

Consider Dirichlet problem for the Laplace equation:

$$\Delta u(x) = 0, \quad x \in G, \tag{10}$$

$$u(x) = \varphi(x), \quad x \in \Gamma. \tag{11}$$

If the function u(x) satisfying the equation (10) is defined on sphere S_R with radius R and center x_0 , mean value theorem allows us to affirm [Ermakov, 1975]:

$$u(x_0) = \frac{1}{|S_R|} \int_{S_R} u(s) \, ds, \tag{12}$$

where $|S_R|$ is the sphere area value.

Using (11) and (12) one can obtain integral equation (4) for unknown function u(x) with the kernel

$$k(x,y) = \begin{cases} \frac{1}{|S_R|} \chi(|x-y|-R), & x \in G, \\ 0, & x \in \Gamma, \end{cases}$$
(13)

where

$$\chi(s) = \begin{cases} 1, \ s = 0, \\ 0, \ s \neq 0, \end{cases}$$

and

$$f(x) = \varphi(x) \cdot \begin{cases} 1, & x \in \Gamma, \\ 0, & x \notin \Gamma. \end{cases}$$
(14)

The point $x \in G$ is the center of sphere S_R . The sphere is supposed to be located inside the domain G or can contain boundary points (for example, the sphere may be tangent to the boundary Γ). The kernel (13) is nonzero only at sphere S_R and takes there constant value $1/|S_R|$. The term (14) is nonzero only at boundary Γ of the domain G. So the Dirichlet problem (10), (11) is reduced to special integral equation (4).

7 Walk-on-spheres Algorithm for Dirichlet Problem

Let us apply Neumann-Ulam scheme to integral equation (4). The aim is to find a solution of Dirichlet problem (10)–(11) at a certain point, i.e. to obtain $u(x_0)$. The results (8), (9) are extended to special case [Sobol, 1973]:

$$h(x) = \delta(x - x_0),$$

where $\delta(\xi)$ is Dirac δ -function. Now

$$(h, u) = u(x_0).$$
 (15)

Due to the properties of kernel (13) one can consider it to be transition density for Markov chain. Let us assume that p(x, y) = k(x, y), p(x) = h(x). The estimator (7) takes the form:

$$\xi(\omega_{\tau}) = \frac{f_{\tau}}{g_{\tau}}.$$
 (16)

The algorithm is as follows. Consider the state x_{μ} . There are two cases:

Case 1. $x_{\mu} \in \Gamma$. In view of (13) $k(x_{\mu}, y) = 0 \quad \forall y$; the equation (6) gives $g(x_{\mu}) = 1$; x_{μ} is the final state of the path; $\tau = \mu$; in view of (14) $f(x_{\tau}) = \varphi(x_{\tau})$; the statistics (16) takes the value $\xi(\omega_{\tau}) = f_{\tau} = \varphi(x_{\tau})$.

Case 2. x_{μ} is the inner point of the domain G. The state x_{μ} is not the final state of the path: g(x) = 0 with due account of (13), (6). To determine the value of statistics (16) one should pass to the next state. Note that $f(x_{\mu}) = 0$ in view of (14). We can obtain nonzero value of the estimator (16) only by reaching the boundary.

The transition to the next state is to be performed as follows. The point x_{μ} is considered to be the center of some sphere belonging G or containing boundary points. In view of (13) the transition density $p(x_{\mu}, x_{\mu+1})$ is nonzero only on sphere S_R ; the density is constant on this sphere. Consequently, the state $x_{\mu+1}$ is the realization of random variable uniformly distributed on the sphere S_R .

Now we can repeat the consideration of two cases for $x_{\mu+1}$ and so on. The process continues until the boundary is reached.

Following this algorithm, we obtain N trajectories starting at point x_0 , N values $\xi(\omega_{\tau_j})$, $j = \overline{1, N}$ of estimator (16) and receive

$$\begin{aligned} u(x_0) &= (h, u) = M\xi(\omega_\tau) \approx \\ \frac{1}{N} \sum_{j=1}^N \xi(\omega_{\tau_j}) &= \frac{1}{N} \sum_{j=1}^N f_{\tau_j} = \frac{1}{N} \sum_{j=1}^N \varphi(x_{\tau_j}) \end{aligned}$$

in view of (8), (9), (14),(15).

It should be noted that radius R depends on x_{μ} . To diminish running time, one can choose R as large as possible.

However, the following problem arises. The event of reaching of boundary Γ by the finite Markov path has the zero probability since the norm of operator with kernel (13) is equal 1 [Ermakov, 1975].

8 Biased Estimator of Integral Equation Solution

To avoid this difficulty, let us assume the kernel function in equation (4) to be zero in the layer $\Gamma(\varepsilon)$ of small thickness ε covering the boundary Γ from inside the domain G (Fig. 3):

$$k_{\varepsilon}(x,y) = \begin{cases} \frac{1}{|S_R|} \chi(|x-y|-R), \ x \in G \backslash \Gamma(\varepsilon), \\ 0, \qquad x \in \Gamma(\varepsilon). \end{cases}$$
(17)

The known function in equation (4) is now introduced as follows:

$$f_{\varepsilon}(x) = \varphi(x) \cdot \begin{cases} 1, & x \in \Gamma(\varepsilon), \\ 0, & x \in G \setminus \Gamma(\varepsilon). \end{cases}$$

Let us denote the unknown function by $u_{\varepsilon}(x)$.

Now Markov paths end when they reach the layer $\Gamma(\varepsilon)$. In other words, the domain boundary is supposed to be "thick" with thickness ε . The event of reaching the layer $\Gamma(\varepsilon)$ by the finite Markov path has positive probability.

The unknown function values in the layer $\Gamma(\varepsilon)$ may be taken from the nearest points of the boundary Γ :

$$u_{\varepsilon}(x_{\tau}) \approx \varphi(x_{\tau}^*), x_{\tau} \in \Gamma(\varepsilon), x_{\tau}^* \in \Gamma.$$

Here x_{τ}^* is boundary point nearest to x_{τ} .

At Fig. 3 the point $x_3 \in \Gamma(\varepsilon)$ is the final state of Markov path; $x_3^* \in \Gamma$ is the nearest boundary point.

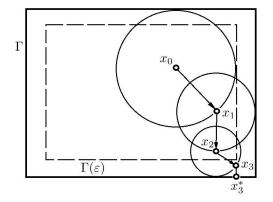


Figure 3. Walk-on-spheres algorithm with thin layer modification for Dirichlet problem.

In this case the norm of integral operator K with kernel (17) is less than 1, the corresponding series (5) converges in norm and the solution of the equation (4) exists although the estimator of solution value turns out to be biased.

Instead of unbiased estimator $\xi(\omega_{\tau})$ of the solution value $u(x_0)$ of integral equation (4), (13), (14) we obtain the ε -biased estimator $\xi_{\varepsilon}(\omega_{\tau})$ taking the value $\varphi(x_{\tau}^*)$ on the finite Markov trajectory. As pointed out in the monograph [Ermakov and Mikhailov, 1976],

$$|M(\xi_{\varepsilon}(\omega_{\tau})) - u(x_0)| \le C\varepsilon,$$

where C is a constant.

Walk-on-spheres algorithm is now as follows. Consider $x_0 \in G \setminus \Gamma(\varepsilon)$. The transition is performed to the point x_1 presenting the realization of random variable uniformly distributed on the sphere S_R with the center x_0 . Radius R is the maximal radius providing $S_R \subset G \cup \Gamma$. If $x_1 \in \Gamma(\varepsilon)$ then $\tau = 1$, the estimator value is $\xi_{\varepsilon}(\omega_{\tau}) = \varphi(x_1^*)$. If $x_1 \notin \Gamma(\varepsilon)$ we build the new sphere with center x_1 of maximal allowable radius, and

so on (Fig. 3) until the layer $\Gamma(\varepsilon)$ is reached. We repeat the process to obtain N Markov trajectories.

The average path length is finite [Ermakov and Mikhailov, 1976].

9 Probabilistic Error of the Method

In most cases it is easy to estimate the value of dispersion $D(\xi_{\varepsilon})$ during the calculation of expected value $M(\xi_{\varepsilon})$:

$$D(\xi_{\varepsilon}) \approx \frac{1}{N} \sum_{j=1}^{N} \xi_{\varepsilon}^{2}(\omega_{\tau_{j}}) - \left(\frac{1}{N} \sum_{j=1}^{N} \xi_{\varepsilon}(\omega_{\tau_{j}})\right)^{2}.$$

As known [Sobol, 1973], the probabilistic error r_N is

$$r_N = O\left(\sqrt{\frac{D(\xi_\varepsilon)}{N}}\right).$$

10 Mixed Boundary-Value Problem for Laplace Equation

Consider the Laplace equation

$$\Delta u(x) = 0, \ x \in G$$

with the following conditions on the boundary Γ of the domain G:

$$u(x) = \varphi(x), \ x \in \Gamma_1, \tag{18}$$

$$\frac{\partial u}{\partial n} = 0, \ x \in \Gamma_0, \tag{19}$$

where $\Gamma_1 \cup \Gamma_0 = \Gamma$.

In view of condition (19) the following formula is true near the boundary Γ_0 :

$$u(x + Hn_0(x)) = u(x - Hn_0(x)) + o(2H).$$
 (20)

Here $n_0(x)$ is the unit outward-pointing normal to the boundary Γ_0 in the point $x \in \Gamma_0$, H is absolute value of increment.

The values of required solution u(x) at the boundary Γ_0 are unknown. So the algorithm of ε -biased estimation of the solution value must be modified. The idea of modification is as follows. Let $\Gamma_0(2\varepsilon_0)$ be $2\varepsilon_0$ -layer surrounding the boundary Γ_0 on both sides (from inside and outside the domain G). If some point x_{ν} of Markov path falls in the layer $\Gamma_0(2\varepsilon_0)$ one should direct the trajectory from the border into the domain G using the condition (19). The way to achieve this goal is to increase the sphere radius to obtain the point x_{ν} outside the domain $G \cup \Gamma_0(2\varepsilon_0)$. In this case we can reflect the point x_{ν} symmetrically to the border Γ_0 into the domain $G \setminus \Gamma_0(2\varepsilon_0)$ using (20). The resulting point \tilde{x}_{ν} allows us to continue (or to finish) the trajectory. Markov path must end in ε -layer $\Gamma_1(\varepsilon)$ covering the boundary Γ_1 from inside the domain G. Let us present the version of implementation of this idea.

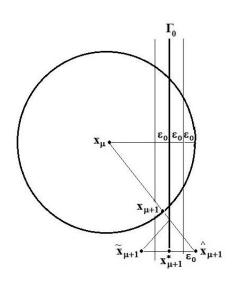


Figure 4. Modification of walk-on-spheres algorithm for mixed boundary-value problem.

Consider the state x_{μ} of Markov chain; suppose that $x_{\mu} \in G \setminus \{\Gamma_1(\varepsilon) \cup \Gamma_0(2\varepsilon_0)\}$. Let $\varepsilon_0 = \varepsilon/4$ to provide $2H \leq \varepsilon$ in equality (20). The algorithm is as follows.

1. Let d_0 be the minimal distance from the point x_{μ} to the points of the boundary Γ_0 : $d_0 = \varrho(x_{\mu}, \Gamma_0)$. Analogically, let $d_1 = \varrho(x_{\mu}, \Gamma_1)$. We introduce the sphere $S_R(x_{\mu})$ with the center x_{μ} and radius $R = \min\{d_0 + 2\varepsilon_0, d_1\}$.

2. Next point $x_{\mu+1}$ is obtained as a realization of random variable uniformly distributed on the sphere $S_R(x_\mu)$.

3. Several cases arise.

a) If $x_{\mu+1} \notin G \cup \Gamma_0(2\varepsilon_0)$, we have $\varepsilon_0 < H \le 2\varepsilon_0$ where $H = \varrho(x_{\mu+1}, \Gamma_0)$. So we perform the symmetric reflection of the point $x_{\mu+1}$ relative to the boundary Γ_0 and obtain the point $\tilde{x}_{\mu+1} \in G \setminus \Gamma_0(2\varepsilon_0)$:

$$\tilde{x}_{\mu+1} = x_{\mu+1} - 2Hn_0(x_{\mu+1}^*).$$

Here $x_{\mu+1}^* \in \Gamma_0$ is boundary point nearest to $x_{\mu+1}$. In view of (20) $u(\tilde{x}_{\mu+1}) = u(x_{\mu+1}) + o(2H), 2H \leq \varepsilon$. Let us assign $x_{\mu+1} = \tilde{x}_{\mu+1}$ and return to the step 3.

b) If $x_{\mu+1} \in \Gamma_0(2\varepsilon_0)$, we move the point $x_{\mu+1}$ beyond the region $G \cup \Gamma_0(2\varepsilon_0)$ (see Fig. 4). Specifically, we obtain the point $\hat{x}_{\mu+1}$: $\hat{x}_{\mu+1} \notin G \cup \Gamma_0(2\varepsilon_0)$, $\varepsilon_0 < \varrho(\hat{x}_{\mu+1}, \Gamma_0) \le 2\varepsilon_0$, using the transformation

$$\hat{x}_{\mu+1} - x_{\mu} = \alpha (x_{\mu+1} - x_{\mu}), \qquad (21)$$

where α is a suitable proportionality coefficient. The mapping (21) is equivalent to increasing the sphere radius by α times. Putting $x_{\mu+1} = \hat{x}_{\mu+1}$, we pass to the step 3a.

c) If $x_{\mu+1} \in G \setminus \{\Gamma_1(\varepsilon) \cup \Gamma_0(2\varepsilon_0)\}$ we put $x_{\mu} = x_{\mu+1}$ and pass to the step 1 to determine the next state of Markov path.

d) If $x_{\mu+1} \in \Gamma_1(\varepsilon)$ then $\tau = \mu + 1$, the estimator value is $\xi_{\varepsilon}(\omega_{\tau}) = \varphi(x_{\mu+1}^*)$ where $x_{\mu+1}^* \in \Gamma_1$ is boundary point nearest to $x_{\mu+1}$. Markov trajectory ends.

Note that Fig. 4 presents most complicated case 3b with transition to 3a; for illustration, it is accepted $\rho(\hat{x}_{\mu+1},\Gamma_0) = 2\varepsilon_0$.

Obtaining N Markov paths with initial state x_0 , we calculate the solution of problem (10), (18), (19) in the point x_0 by formula

$$u(x_0) \approx \frac{1}{N} \sum_{j=1}^{N} \xi_{\varepsilon}(\omega_{\tau_j}) = \frac{1}{N} \sum_{j=1}^{N} \varphi(x_{\tau_j}^*)$$

The algorithm presented provides the possibility of approximate calculation of the solution in any point x_0 of the region $G \setminus \Gamma_0(2\varepsilon_0)$.

11 Numerical Results

Let us present the results of the described algorithm application to solving problem (1)–(3) for electrostatic potential in the injection system. (See the schemes on Fig. 1, 2).

In the case considered $\Gamma_1 = \Gamma_b \cup \Gamma_e \cup \Gamma_L$. The device parameters are as follows.

The length of tube $L_u = 40$ cm, its radius is $R_u = 1$ cm. The potentials of electrodes are: $u_A = -30$ kV, $u_B = -80$ kV, $u_C = -30$ kV, $u_D = -80$ kV.

The potential values at device input and exit are $u_0 = -40$ kV and $u_L = 0$ correspondingly.

The numerical solution of the problem (1)–(3) is obtained with the use of walk-on-spheres method. Modified algorithm of ε -biased estimation of solution value (presented in section 10) is applied.

The initial points of Markov trajectories were chosen at the nodes of the uniform grid introduced in the domain G. The grid steps along the axes z and r are $h_z = 1 \text{ cm}, h_r = 0.1 \text{ cm}$ while $\varepsilon = h_r/10$. The number of Markov paths N = 3000.

Fig. 5 presents the graph of potential distribution in the region: $r \in [0.1; 1]$, $z \in [0; 40]$ (the values are given in centimeters).

12 Conclusion

The paper deals with the problem of electrostatic potential determining in injection system with due account of geometry of accelerating-focusing structure. The problem under study is formulated as a mixed

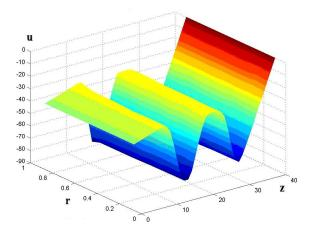


Figure 5. Potential distribution obtained with the use of walk-onspheres method

boundary-value problem for Laplace equation. The potential numerical calculation is performed with the use of Monte Carlo method, specifically, walk-on-spheres algorithm. Our goal is to try the method for determining electromagnetic fields in beam forming systems, and this investigation is successfully performed using injecting system as an example. Modified algorithm of ε -biased estimation of the solution value of mixed boundary-value problem is proposed. The appropriate software is developed and numerical experiments are performed confirming the simplicity and convenience of walk-on-spheres method application to the problem considered. The complicated border shape does not present the serious difficulty for Monte Carlo method. We see the prospect of this investigation in application of parallel computing to reduce runtime.

Acknowledgements

The authors are grateful to professors of St. Petersburg University S.M. Ermakov and D.A. Ovsyannikov for valuable comments and attention to our research.

References

- Altsybeyev, V. and Ponomarev, V. (2015). Development of 2D Poisson equation C++ finite-difference solver for particle-in-cell method. In *Proc. of Int. Conf. "Stability and Control Processes" in Memory of V.I. Zubov (SCP)*, Saint-Petersburg, Russia, October 5–9, pp. 195–197.
- Altsybeyev, V., Svistunov, Yu., Durkin, A., and Ovsyannikov, D. (2018) Preacceleration of the multicharged ions with the different A/Z ratios in single radio-frequency quadrupole (RFQ) channel. *Cybernetics and Physics*, **7**(2), pp. 49–56.
- Balabanov, M., Mizintseva, M., and Ovsyannikov D. (2018) Beam dynamics optimization in a linear accelerator. Vestnik of Saint Petersburg University. Applied Mathematics. Computer

Science. Control Processes, **14**(1), pp. 4–13. https://doi.org/10.21638/11701/spbu10.2018.101.

- Bondarev, B., Durkin, A., Ivanov, Y., Shumakov, I., Vinogradov, S., Ovsyannikov, A., and Ovsyannikov, D. (2001). The LIDOS.RFQ.Designer development. In *Proc. Part. Accel. Conf. PAC'01* Chicago, IL, USA, June 18-22. pp. 2947–2949.
- Ermakov, S. (1975). *Monte Carlo methods and related problems*. Moscow, Russia, 472 p.
- Ermakov, S. and Mikhailov, G. (1976). *Statistical modeling course*. Moscow, Russia, 320 p.
- Ermakov, S. and Sipin, A. (2014). *Monte Carlo method and parametric separability of algorithms.* St.Petersburg, Russia, 218 p.
- Golovkina, A. (2017). Simplified dynamics model for subcritical reactor controlled by linear accelerator. *Cybernetics and Physics*, **6**(4), pp.201–207.
- Kozynchenko, S. and Svistunov, Yu. (2006). Application of field and dynamics code to LEBT optimization. *Nucl. Instrum. and Meth. of Phys. Research*, A 558, pp. 295–298.
- Kozynchenko, S. and Ovsyannikov, D. (2009). Optimization mathematical models of beam dynamics in the injection systems with real geometry. In *Proc. of the 4th Int. Scientific Conf. on Physics and Control* (*PhysCon'09*), Catania, Italy, September 1–4.
- Kozynchenko, V. and Kozynchenko, S. (2014a). Parallel beam dynamics simulation in injection systems taking into account particle interactions. In *Proc. 20th Int.l Workshop Beam Dynamics and Optim. BDO'14*, Saint Petersburg, Russia, June 30–July 4. pp. 1–2.
- Kozynchenko, S. and Kozynchenko, V. (2014*b*). MPIbased simulation of beam dynamics in injection systems with particle interactions. *Cybernetics and Physics*, **3**(3), pp.109–118.
- Kozynchenko, S. (2014). MPI-based software for charged particle beam dynamics simulation and optimization in the injection systems. In *Proc. 20th Int. Workshop Beam Dyn. and Optim. BDO'14*, Saint Petersburg, Russia, June 30–July 4, pp. 1–2.
- Ma-yu-shan, V. and Altsybeyev, V. (2016). On improving the particle-in-sell smulations fccuracy for sources of charged particles. *Cybernetics and physics*, **5**(1), pp. 16–20.
- Mikhailov, G. and Vojtishek, A. (2006). *Numerical statistical simulation. Monte Carlo Methods.* Moscow, Russia, 368 pp.
- Nikolskii, M. and Belyaevskikh E. (2017). Existence theorems for optimal control in some problems of trajectories bundles control. *Vestnik of Saint Petersburg University. Applied mathematics. Computer science. Control processes*, **13**(1), pp. 113–118. DOI: 10.21638/11701/ spbu10.2017.111.
- Nikolskii, M. and Belyaevskikh, E. (2018). L. S. Pontryagin maximum principle for some optimal control problems by trajectories pencils. *Vestnik of Saint Petersburg University. Applied Mathematics. Com*-

puter Science. Control Processes, **14**(1), pp. 59–68. https://doi.org/10.21638/11701/spbu10.2018.107.

- Ovsyannikov, D. (1997). Modeling and Optimization Problems of Charged Particle Beam Dynamics. In *Proc. Europ. Control Conf. ECC97* Brussels, Belgium, July 1-4. pp. 1463–1467.
- Ovsyannikov, D., Ovsyannikov, A., Vorogushin, M., Svistunov, Yu., and Durkin, A. (2006). Beam dynamics optimization: models, methods and applications. *Nuclear Instruments and Methods in Physics Research*, A 558, pp. 11–19.
- Ovsyannikov, D. (2012). Mathematical modeling and optimization of beam dynamics in accelerators. In *Proc. XXIII Russian Part. Accel. Conf. RuPAC'12*, St. Petersburg, September 24-28 (Geneva: JACoW http://www.JACoW.org). pp. 68–72.
- Ovsyannikov, D., and Altsybeyev, V. (2013). Optimization of APF accelerators. *Problems of Atomic Science and Technology*, **88**(6), pp. 119–122.
- Ovsyannikov, D., and Altsybeyev, V. (2014). Design of APF linac on the base of optimization approach. In *Proc. of the 20th Int. Workshop: Beam Dynamics* & *Optimization (BDO'14)*, Saint Petersburg, Russia, June 30–July 4, pp. 1–2.
- Ovsyannikov, A., Ovsyannikov, D., Altsybeyev, V., Durkin, A., and Papkovich, V. (2014). Application of Optimization Techniques for RFQ Design. *Problems of Atomic Sci. and Tech.*, **91**(3), pp. 116–119.
- Rubtsova, I. and Suddenko, E. (2012). Investigation of program and perturbed motions of particles in linear accelerator. In *Proc. XXIII Russian Part. Accel. Conf. RuPAC'12*, St. Petersburg, September 24-28 (Geneva: JACoW http://www.JACoW.org). pp. 367– 369.
- Rubtsova, I. (2014*a*). Integral-differential model of quasi-periodic beam longitudinal dynamics. In *Proc.* 20th Int. Workshop, BDO'14, St. Petersburg , June 30–July 4 (St. Petersburg: IEEE). p. 144. DOI: 10.1109/BDO.2014.6890071.
- Rubtsova, I. (2014b). Mathematical optimization model of longitudinal beam dynamics in klystrontype buncher. In *Proc. XXIV Russian Part. Accel. Conf. RuPAC'14*, Obninsk, October 6-10 (Geneva: JACoW http://www.JACoW.org). pp. 66–68.
- Rubtsova, I. (2016a). Analytical Approach to Quasiperiodic Beam Coulomb Field Modeling. In II Conf. on Plasma& Laser Res. and Technol., Journal of Physics: Conf. Series 747(1), 012074, http://iopscience.iop.org/1742-6596/747/1/012074.
- Rubtsova, I. (2016b). On modeling and optimization of intense quasiperiodic beam dynamics. In *Proc. of XXV Conf. RuPAC'16*, St. Petersburg, Russia, November 21-25 (Geneva: JACoW http://www.JACoW.org). pp. 363–366.
- Rubtsova, I., and Ovsyannikov, D. (2018). Intense quasiperiodic beam dynamics in accelerating system: mathematical model and op-

timization method. In *Proc. III Int. Conf. on Laser and Plasma Res. and Technol., Journal of Physics: Conf. Series* **941**(1), 012092 http://iopscience.iop.org/article/10.1088/1742-6596/941/1/012092.

- Sabelfeld, K. (1989). Monte Carlo methods in boundary value problems. Novosibirsk, 280 pp.
- Sobol, I. (1973). *Computational Methods of Monte Carlo*. Moscow, Russia, 288 pp.
- Svistunov, Yu. and Kozynchenko, S. (2004). Solving of the field problem in case of charged particle dynamics optimization. In *Proc. of RuPAC XIX*, Dubna https://accelconf.web.cern.ch/accelconf/r04/papers/ THBP25.PDF.
- Vinogradova, E., Starikova, A., and Varayun, M. (2017). Multipole electrostatic system mathematical modeling. *Vestnik of Saint Petersburg*

University. Applied Mathematics. Computer Science. Control Processes, **13**(4), pp. 365–371. https://doi.org/10.21638/11701/spbu10.2017.403.

- Vladimirova, L. (2014). Monte Carlo methods in the problem of optimizing the beam dynamics. *Vestnik of Saint Petersburg University. Applied Math. Computer Science. Control Processes*, **10** (1), pp. 30–39.
- Vladimirova, L., Ovsyannikov, D., and Rubtsova, I. (2015)/ *Monte Carlo methods in applied problems*. St.-Petersburg, VVM Publishing house, 174 p.
- Vladimirova, L. and Rubtsova, I. (2016). On application of Monte Carlo method for Poisson problem solving. In *Proc. XXV Russian Part. Accel. Conf. RuPAC'16*, St. Petersburg, Russia, November 21-25 (Geneva: JACoW http://www.JACoW.org), pp. 367– 370.